



RESOURCES INC.

TSX: TXG

March 2016

Morelos Property – Exploration Alejandro Kakarieka

Safe Harbour Statement



THE PRELIMINARY ECONOMIC ASSESSMENT (THE "PEA") IS A CONCEPTUAL STUDY OF THE POTENTIAL VIABILITY OF MINERAL RESOURCES OF THE MEDIA LUNA PROJECT. THE PEA IS NOT A PREFEASIBILITY STUDY OR FEASIBILITY STUDY, AS THE ECONOMICS AND TECHNICAL VIABILITY OF THE MEDIA LUNA PROJECT HAVE NOT BEEN DEMONSTRATED AT THIS TIME. IT IS PRELIMINARY IN NATURE, AND IS BASED ON INFERRED MINERAL RESOURCES THAT ARE CONSIDERED TOO SPECULATIVE GEOLOGICALLY TO HAVE THE ECONOMIC CONSIDERATIONS APPLIED TO THEM THAT WOULD ENABLE THEM TO BE CATEGORIZED AS MINERAL RESERVES, AND THERE IS NO CERTAINTY THAT THE PEA WILL BE REALIZED. MINERAL RESOURCES THAT ARE NOT MINERAL RESERVES DO NOT HAVE DEMONSTRATED ECONOMIC VIABILITY.

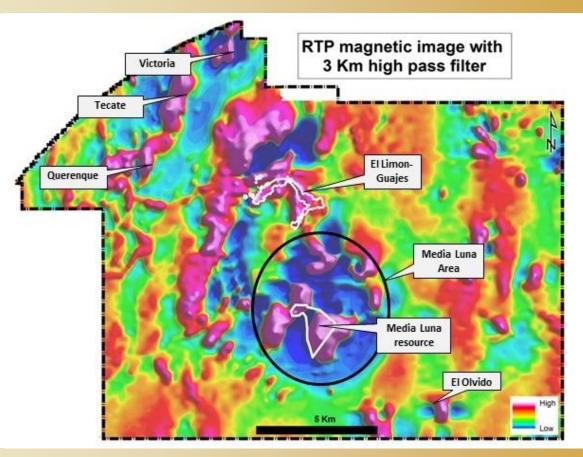
ADDITIONAL INFORMATION ON THE MINERAL RESOURCES AND MINERAL RESERVES CONTAINED IN THIS PRESENTATION ARE INCLUDED IN THE APPENDIX — SEE SLIDES 12 and 13

This presentation contains "forward-looking information" within the meaning of applicable Canadian securities legislation. Forward-looking information about Torex Gold Resources Inc. (the "Company") includes, without limitation, information with respect to proposed exploration and development activities and their timing, resource estimates and potential mineralization, the PEA, including estimates of capital and sustaining costs, anticipated internal rates of return, mine production, estimated recoveries, mine life, estimated payback period, net present values, and earnings before interest, depreciation and amortization, information with respect to the updated mine plan for the El Limón Guajes gold mine (the "ELG Mine"), receipt of all necessary approvals, the parameters and assumptions underlying the mineral resource and mineral reserve estimates and the financial analysis, gold prices, the ability to realize estimated mineral reserves, expectations with respect to mine production, estimated grade, recoveries and gold production, the expected date of completion of the ELG Mine and that the ELG Mine will be profitable, the planned progress of the ramp-up of the processing facilities of the ELG Mine, the expectation that the processing facilities will operate as planned, achieving commercial and full production, the expected revenues from pre and post commercial production and pre and post commercial production processing costs. Generally, forward-looking information can be identified by the use of terminology such as "plans", "expects", "estimates", "intends", "anticipates", "believes", "potential", "predict" or variations of such words, or statements that certain actions, events or results "may", "could", "will", "will", "will be taken", "occur" or "be achieved". Forward-looking information is subject to known and unknown risks, uncertainties and other factors that may cause the Company's actual results, level of activity, performance or achievements to be materially different from those expressed or implied by such forward-looking information, including, without limitation, forward-looking statements and assumptions pertaining to the following: uncertainty as a result of the preliminary nature of the PEA and the Company's ability to realize the results of the PEA, uncertainty regarding the inclusion of inferred mineral resources in the mineral resource estimate and the Company's ability to upgrade the inferred mineral resources to a higher category, uncertainty regarding the ability to convert any part of the mineral resource into mineral reserves, uncertainty involving resource estimates and the ability to extract those resources economically, or at all, uncertainty involving drilling programs and the Company's ability to expand and upgrade existing resource estimates, risks related to development, mining, future commodity prices, future processing and operating costs, availability and performance of construction contractors, suppliers and consultants, market conditions, safety and security, access to the mineral project, foreign exchange rates, actual results not being consistent with expectations or unexpected events and delays, timing and amount of production not being realized, and financial analyses being incorrect, governmental regulation, and those risk factors identified in the Company's annual information form and management's discussion and analysis. Forward-looking information is based on the reasonable assumptions, estimates, analysis and opinions of management made in light of its experience and perception of trends, current conditions and expected developments, and other factors that management believes are relevant and reasonable in the circumstances at the date such statements are made. Although the Company has attempted to identify important factors that could cause actual results to differ materially from those contained in forward-looking information, there may be other factors that cause results not to be as anticipated. There can be no assurance that such information will prove to be accurate, as actual results and future events could differ materially from those anticipated in such information. Accordingly, readers should not place undue reliance on forward-looking information. The Company does not undertake to update any forward-looking information, except in accordance with applicable securities laws.

The scientific and technical data contained in this presentation pertaining to the Media Luna Project and the ELG Mine has been reviewed and approved by Dawson Proudfoot, P.Eng, Vice President, Engineering of the Company, and by Barton Suchomel, FAUSIMM, of Principal, Western Mining Services LLC. Mr. Proudfoot and Mr. Suchomel are Qualified Persons under National Instrument 43-101. Additional technical information is contained in the technical report entitled "Morelos Gold Property, NI 43-101 Technical Report, El Limón Guajes Mine Plan and Media Luna Preliminary Economic Assessment, Guerrero State, Mexico" dated effective August 17, 2015, and filed on September 3, 2015 (the "Technical Report"). The technical information contained in the Technical Report which is available on SEDAR as www.sedar.com and the Company's website at www.torexgold.com.

Morelos – An Emerging World-Class Au-Cu Property

From an M&I resource of 2.8 Moz Au + Inferred of .89 Moz Au in 2009 to...

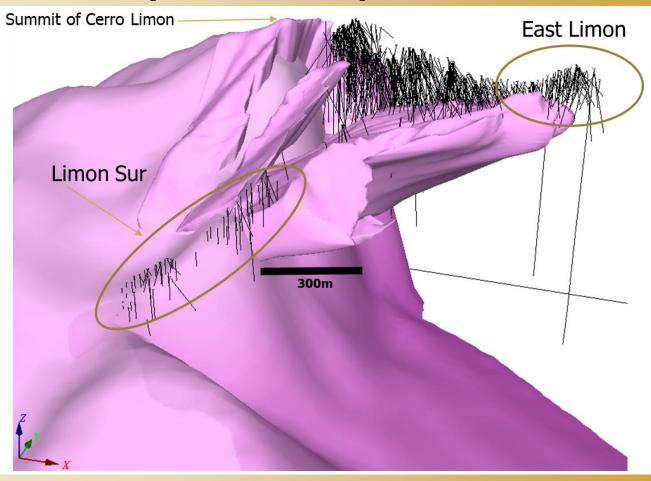


...M&I resource of 4.77 Moz Au + Inferred of 7.95 Moz Au Eq. in 2015, ...with growth potential (see also slides 12 and 13)

El Limon – Near Pit Exploration Upside



An intrusive sill provides the potential for...

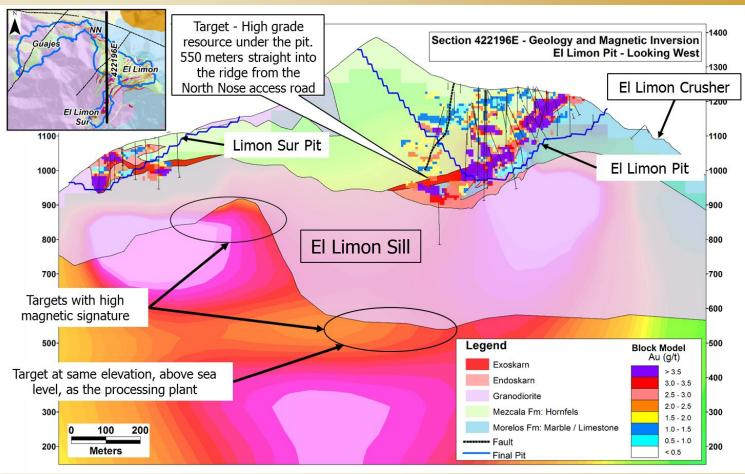


...further mineralization on the underside

El Limon – Near Pit Exploration Upside



The intrusive tends not to be magnetic...

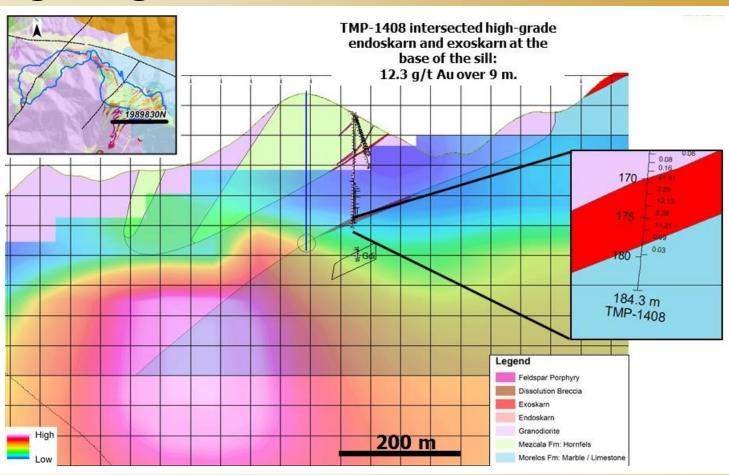


...there is something magnetic under the sill

El Limon – Near Pit Exploration Upside



High grade gold has been intersected under the sill...

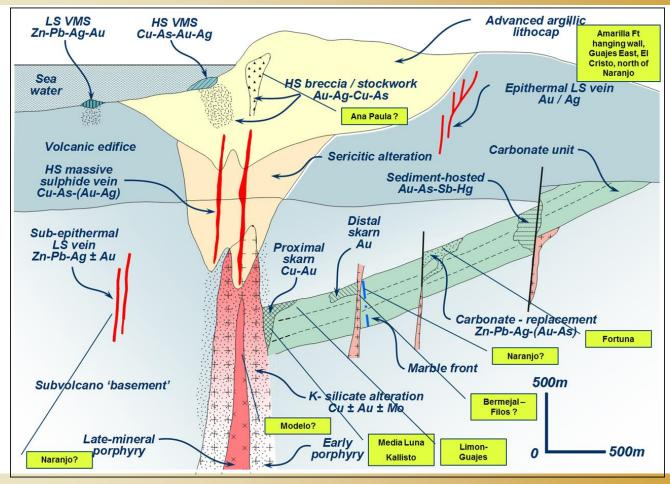


...no drilling yet to track back toward the anomaly

Applying Classic Models To Understand The District

RESOURCES INC.

The model appears to be representative...

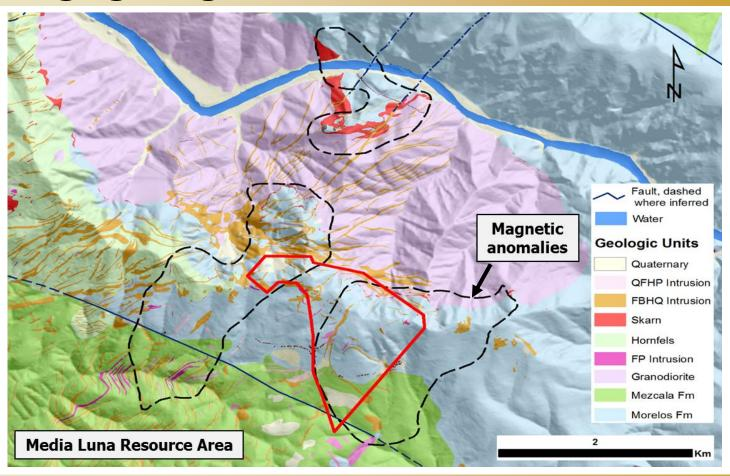


...the root of the system has yet to be found

Media Luna Area – Exploration Upside



Challenging the genetic model of the skarn.....

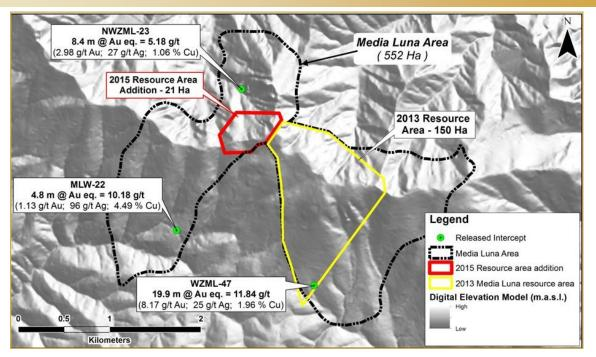


...through geological mapping

ML – Potential To Increase Production & Mine Life

TorexGold RESOURCES INC.

7.4 million Au Eq. ounces at a COG of 2 Au Eq. g/t...



2013*

2015*

Tonnes (M t)		AuEq (M oz)		Au (M oz)	Ag Grade (g/t)	Ag (M oz)	Cu Grade (%)	Cu (M lb)
39.9	4.55	5.84	2.63	3.38	24.46	31.39	0.97	852

NI 43-101 Inferred Mineral Resources as per Press Release of 15th September 2013

Tonnes (M t)		AuEq (M oz)		Au (M oz)	Ag Grade (g/t)	Ag (M oz)	Cu Grade (%)	Cu (M lb)
51.5	4.48	7.42	2.40	3.98	26.59	44.02	0.99	1,128

NI 43-101 Inferred Mineral Resources as per Press Release of 21st July 2015

*Mineral Resources are reported above 2.0 g/t Au Eq. cut-off grade (see also slide 13)

...and the associated magnetic anomaly is only 1/3 explored



RESOURCES INC.



For further information: Gabriela Sanchez, VP Investor Relations

email: gabriela.sanchez@torexgold.com Mobile: (416) 357-6673

www.torexgold.com



Appendix

El Limon Guajes



	El Limon Guajes 2014 Mineral Resources Statement									
	Tonnes (Mt)	Au Grade (g/t)	Ag Grade (g/t)	Contained Au (Moz)	Contained Ag (Moz)					
Measured	10.09	3.27	4.01	1.06	1.30					
Indicated	40.24	2.87	5.15	3.71	6.67					
Total M&I	50.33	2.95	4.92	4.77	7.96					
Inferred	7.69	2.15	4.64	0.53	1.15					

Notes to accompany mineral resource table

- 1. The qualified person for the Guajes estimate is Mark Hertel, RM SME, an Amec Foster Wheeler employee. The estimate has an effective date of December 16, 2014.
- 2. The qualified person for the El Limon Sur estimate is Mark Hertel. The estimate has an effective date of 6 August 2014.
- 3. The qualified person for the El Limon estimate (excepting El Limon Sur) is Edward J.C. Orbock III, RM SMF, an Amec Foster Wheeler employee. The estimate has an effective date of June 18, 2012.
- 4. The El Limon Sur area within El Limon estimate has an effective date of August 6, 2014.
- 5. Mineral Resources are reported inclusive of Mineral Reserves. Mineral Resources that are not Mineral Reserves do not have demonstrated economic viability.
- 6. Mineral Resources are reported above a 0.5 g/t Au cut-off grade.
- 7. Mineral Resources ar reported as undiluted; grades are contained grades.
- Mineral Resources are reported within a conceptual open pit shell that used the following assumptions. A long-term gold price of US\$1,495/oz, and a silver price of US\$24.00/oz. The metal prices used for the Mineral Resources estimates are based on Amec Foster Wheeler's internal guidelines which are based on long-term consensus prices. The assumed open pit mining costs are US\$\$2.32/t mill feed and US\$2.27/t for waste, and processing costs at US\$15.27/t. General and administrative costs were estimated at US\$3.10/t processed. Metallurgical recoveries average 87% for gold and 32% for silver. Assumed pit slopes range from 33° to 49°. A premining topography was used in the resource estimate; pre-stripping and mining operations have commenced and some ore has been stockpiled.
- 9. Rounding as required by reporting guidelines may result in apparent summation differences between tonnes, grade, and contained metal content.

El Limon Guajes Mineral Reserve Statement, Effective 31 December 2014									
Reserve Category Tonnes (Mt) Au Grade (g/t) Ag Grade (g/t) Contained Au (Moz) Contained A									
Proven	10.6	2.92	3.59	0.99	1.22				
Probable	37.4	2.63	4.57	3.15	5.49				
Total Proven and Probable	47.9	2.69	4.36	4.15	6.72				

Notes to accompany mineral reserve table

- 1. Mineral reserves are reported based on open pit mining within designed pits above in situ cut-off grades that vary from 0.59 g/t Au to 1.11 g/t Au depending on ore type, and average approximately 0.65 g/t Au. Mineral reserves incorporate estimates of dilution and mining losses. The cutoff grades and pit designs are considered appropriate for metal prices of US\$1250/oz gold and US\$20/oz silver.
- 2. Mineral reserves are founded on, and included within, El Limon Guajes mineral resource estimates with effective dates of 16 Dec 2014 for the Guajes deposit, 18 June 2012 for the El Limon deposit, and 6 Aug 2014 for the El Limon Sur deposit.
- 3. Mineral reserves were developed in accordance with CIM (2014) guidelines
- 4. Rounding may result in apparent summation differences between tonnes, grade and contained metal content.
- 5. The qualified person for the mineral reserve estimate is Brian Connolly, P.Eng., a SRK Consulting (Canada) Inc. employee.

Media Luna Deposit Inferred Mineral Resource Estimate at a 2.0 g/t Au Eq. Cut-off Grade.



Deposit	Resource Category	Tonnes (Mt)	Gold Eq. Grade g/t	Contained Gold Eq. (Moz)	Gold Grade (g/t)	Contained Gold (Moz)	Silver Grade g/t	Contained Silver (Moz)	Copper Grade %	Contained Copper (Mlb)
Media Luna	Inferred	51.5	4.48	7.42	2.40	3.98	26.59	44.02	0.99	1,128.50

Notes to accompany mineral resource table

- 1. The qualified person for this estimate is Mark Hertel, RM SME, an AMEC Foster employee. The estimate has an effective date of June 23, 2015.
- 2. Au Equivalent (AuEq) = Au (g/t) + Cu % *(79.37/47.26) + Ag (g/t) * (0.74/47.26)
- 3. Mineral Resources are reported using a 2 g/t Au Eq. grade
- 4. Mineral Resources are reported as undiluted; grades are contained grades
- 5. Mineral Resources are reported using a long-term gold price of US\$1470/oz, silver price of US\$23.00/oz, and copper price of US\$3.60/lb. The metal prices used for the Mineral Resources estimates are based on Amec Foster Wheeler's internal guidelines which are based on long-term consensus prices. The assumed mining method is underground, costs per tonne of mineralized material, including mining, milling, and general and administrative used were US\$50 per tonne to US\$60 per tonne. Metallurgical recoveries average 88% for gold and 70% for silver and 92% for copper.
- 6. Inferred blocks are located within 110 m of two drill holes, which approximates a 100 m x 100 m drill hole grid spacing
- 7. Rounding as required by reporting guidelines may result in apparent summation differences between tonnes, grade, and contained metal content.

The Media Luna PEA is preliminary in nature, and is based on inferred mineral resources that are considered too speculative geologically to have the economic considerations applied to them that would enable them to be categorized as mineral reserves, and there is no certainty that the Media Luna PEA will be realized. Mineral resources that are not mineral reserves do not have demonstrated economic viability.